## SHALIMAR AGENCIES LIMITED

Regd Off:kamala Sadan, Plot No.4, Ground Floor, Durga Enclave, Road No.12, Banjarahills, Hyderabad-500034, Telangana

Web: www.shalimaragencieslimited.com | E-mail: shalimaragenciesltd@gmail.com

To,

- 1) BSE Limited P.J. Towers, Dalal Street, Mumbai – 400 001
- 2) Metropolitan Stock Exchange of India Limited Vibgyor Towers, 4<sup>th</sup> Floor, Plot No C 62, Opp. Trident Hotel, Bandra Kurla Complex, Bandra (E), Mumbai – 400098
- 3) Calcutta Stock Exchange Limited 7, Lyons Range, Kolkata 700 001

Sub: Submission of Audited Standalone Financial Results of the Company along with Auditor's Report as per Provisions of Regulation 33 of SEBI (LODR) Regulations, 2015.

Please find enclosed here with the following Documents in terms of Regulation 33 of the SEBI (LODR) Regulations, 2015:

1. Financial Results: Audited Standalone Financial Results along with Auditor's Report of the company for the Fourth Quarter/ Year Ended 31st March, 2018.

This is for your Information and Necessary Records.

Thanking you.

For Shalimar Agencies Limited

Vishnu Kant Bhangadia Whole-time Director (DIN: 02405217)

## SHALIMAR AGENCIES LIMITE

Regd Off:kamala Sadan, Plot No.4, Ground Floor, Durga Enclave, Road No.12, Banjarahills, Hyderabad-500034, Telangana

Web: www.shalimaragencieslimited.com | E-mail: shalimaragenciesltd@gmail.com Date: 26.05.2018

To,

- 1) BSE Limited P.J. Towers, Dalal Street, Mumbai - 400 001
- 2) Metropolitan Stock Exchange of India Limited Vibgyor Towers, 4th Floor, Plot No C 62, Opp. Trident Hotel, Bandra Kurla Complex, Bandra (E), Mumbai - 400098
- 3) Calcutta Stock Exchange Limited 7, Lyons Range, Kolkata - 700 001

Sub: Outcome of the Board Meeting as per Regulation 30, 33, 34 & 42 of SEBI (LODR) Regulations, 2015

Dear Sir/Madam,

The Board of Directors of the Company at its meeting held today, Saturday, the 26th day of May, 2018 at Registered Office, have approved and taken on record the following:

- 1. The Board has considered and approved the minutes of the previous board meeting.
- 2. The Board has considered and approved the Audited Standalone Financial Results along with Auditor's Report issued by the Statutory Auditors of the Company for the Quarter IV/Year ended 31st March, 2018 in compliance with Indian Accounting Standards (Ind-AS), SEBI (LODR) Regulations, 2015 and Schedule III of Companies Act, 2013

There being no other matter meeting of the Board of Directors concluded with the vote of thanks.

The Meeting commenced at 04.00 PM and Concluded at 05.00 PM.

Request you to take same on records.

Thanking you.

For Shalimar Agencies Limited

Vishnu Kant Bhangadia Whole-time Director (DIN: 02405217)

## SHALIMAR AGENCIES LIMITED

Regd Off:kamala Sadan, Plot No.4, Ground Floor, Durga Enclave, Road No.12, Banjarahills, Hyderabad-500034, Telangana

Web: www.shalimaragencieslimited.com | E-mail: shalimaragenciesltd@gmail.com

	SHALIMAR A	AGENCIES	TIMITED	TER T	VEAD FAIRE	2407
	STANDALONE AUDITED FINANCIAL I	RESULTS FO	R THE QUAR	RTER IV AND	YEAR ENDE	D 31ST
						In Lakhs)
		3 Months	UARTER ENDE			ENDED
	Particulars		3 Months ended 31-12-2017	Preceeding 3 months ended 31-03-2017	Year to date figures for the current period ended 31-03-2018	Year to date figures for the previous year ended 31-03-2017
			•			A
		Audited	UnAudited	Audited	1,046.60	Audited 916.90
	Revenue from Operations	197.36	402.80	334.09	15.29	15.23
	Other Income		7.78	4.64		932.13
III T	Total Revenue (I+II)	197.36	410.58	338.73	1,061.89	932.13
[V	Expenses					
	Cost of Material Consumed	NIL	NIL	NIL	NIL	NIL
	Purchase of Stock-in-trade	193.66	397.92	366.80	1,028.87	960.11
	Changes in inventories of finished goods, Work in progress and	9.13				
	Stock in trade		5.38	(37.00)		(63.16)
	Employee Costs	2.01	2.68	2.44	7.20	5.01
	Employee benefits expense	-	-		-	-
	Finance Costs	-	_	-	-	-
	Depreciation and Amortisation expense	0.12	0.03	-	0.23	-
	Other Expense	4.86	2.27	5.31	11.61	48.07
	Total Expenses	209.78	408.28	337.55	1,078.76	950.03
		(12.42)	400.20	337.33	1/0/01/0	700.00
	Profit/(Loss) from before Exceptional Items and tax (I-IV)	(12.42)	2.30	1.18	(16.87)	(17.90)
	Exceptional Items	(12.42)	2.30	1.18	(16.87)	(17.90)
	Profit/(Loss) before tax (V-VI)	(12.42)	0.69	0.36		(=:::=)
	Tax Expense:		0.69	0.36		
	Current Tax	0.06	-	- 0.50	0.06	
IX	Deferred Tax Profit/ (Loss) for the period from Continuing operations (VII-VIII)	(12.48)	1.61	0.82		(17.90)
	Profit/ (Loss) from discontinuing operations	-	-	-	-	-
	Tax Expense of discontinuing operations	-		-	-	
XII	Profit/ (Loss) for the period from discontinuing operations after tax (X-XI)	_		-		_
XIII	Profit/ (Loss) for the period (IX+XII)	(12.48)	1.61	0.82	(16.93)	(17.90)
	Other Comprehensive Income A)	-		-		
	(i) Items that will not be reclassified to profit or loss (ii) Income Tax related to items that will not be relclassified to profit or loss B) (i) Items that will be reclassifed to profit or loss (ii) Income Tax relating to items that will be reclassified to profit or loss		-			
^•	Total Comprehensive Income for the period (XIII+XIV) (Comprising Profit (loss) and Other Comprehensive Income	(12.48)	1.61	0.03	(16.93)	(17.90)
	for the Period) Earnings Per Equity Share (For Continuing Operations)	-0.42	1.01	0.00	(20.55)	12
	(Face Value INR 10/- each) 1) Basic 2) Diluted	0.42				
	-,		0.05	0.03	(0.56)	(0.60
	Earnings Per Equity Share (For Discontinued Operations) (Face Value INR 10/- each) 1) Basic	-0.42	0.05	0.03	(0.56)	(0.60
	2) Diluted	0.43	0.03	0.03	(0.30)	(0.00
XVII	Earnings Per Equity Share (For Continued and Discontinued Operations)(Face Value INR 10/- each)  1) Basic	-0.42	2.5-	0.00	(0.50)	(0.50
	2) Diluted	200 1	0.05	0.03	(0.56)	(0.60
	Paid Up Equity Share Capital (Face Value of INR 10/- per share)	300.1	300.10	300.10	300.10	300.10
XX	Reserves excluding revaluation reserve as per balance sheet of previous accounting year	48.75	48.75	66/6	WITE \$8.75	66.65

## SHALIMAR AGENCIES LIMITED

Regd Off:kamala Sadan, Plot No.4, Ground Floor, Durga Enclave, Road No.12, Banjarahills, Hyderabad-500034, Telangana

Web: www.shalimaragencieslimited.com | E-mail: shalimaragenciesltd@gmail.com

#### Notes:

- 1A Beginning April, 2017; the Company has for the first time adopted the Indian Accounting Standards (Ind AS) with a transition date of April, 2016 and accordingly these financial statements have been prepared in accordance with the recognition and measurement principles laid down in the Ind AS prescribed under Section 133 of Companies Act, 2013 read with the relevant rules issued thereunder.
- The format for the Standalone Audited quarterly results as prescribed in SEBI Cicular CRI/CFD/CMD/15/2015 dated November 30, 2015 has been modified to comply with the requirments of SEBI Circular CRI/CFD/FAC/62/2016 dated July 5, 2016 and exemption as given under clause 2.6.2(i) has been availed.
- 2 Previous period figures have been regrouped, wherever necessary, for the purpose of comparison.
- 3 The above results have been reviewed by the Audit Committee and approved by the Board of Directors of the Company at their meeting held on 26-05-2018.
- The results are also available on the webiste of the Company www.shalimaragencieslimited.com
  Reconcilaition between Financial Results previously reported (referred to as PREVIOUS GAAP) and Ind AS for the Quarter ended

31st March, 2018 (As per paragraph 32 of Ind AS 101)

Particulars	Quarter Ended 31/3/2018 (Rs. In Lacs)	Year Ended 31-03-2017
Net Profit as per previous GAAP	-12.48	-17.90
Increase in profit due to:	NIL	NIL
Fair Value Impact for financial instrument	NIL	NIL
Net Profit after Ind AS (After Tax)	-12.48	-17.90
Other Comprehensive Income	NIL	NIL
Total Comprehensive Income under Ind AS		

Place: Hyderabad Date: 26-05-2018 For Shalimar Agencies Ltd Vishnu Kant Bhangadia Whole Time Director



## SHALIMAR AGENCIES LIMITED

Regd Off:kamala Sadan, Plot No.4, Ground Floor, Durga Enclave, Road No.12, Banjarahills, Hyderabad-500034, Telangana

Web: www.shalimaragencieslimited.com | E-mail: shalimaragenciesltd@gmail.com

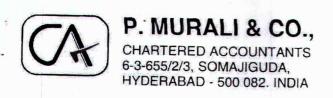
# SHALIMAR AGENCIES LIMITED REGD OFF: KAMALA SADAN, PLOT NO. 4, GROUND FLOOR, DURGA ENCLAVE, BANJARAHILLS, HYDERABAD-500 034. Statement of Assets and Liabilities

Particulars		Year Ended 31-12-'2018		<b>Year Ended</b> 31-03-2017	Year Ended 01-04-2016	
ASSETS		Audite	a	Audited	Audited	
Non Current Assets	**					
Property, Plant and Equipments		-			_	
Capital Work In Progress		_	1.		_	
Investment Property						
		-			_	
Goodwill		-	4.67			
Other Intangable Assets			4.67			
Intangable Assets under develop		-	l'	- I	-	
Biological assets other than beare	r plants	-	ľ		-	
Financial Assets:				-	-	
Investments		-		-	37.0	
Trade Receivables			92.55	63.76	-	
Loans			198.30	206.27	279.9	
Others		-		-	-	
Loans			- 1		_	
Others					_	
Deferred Tax Assets (net)			I.	_	_	
Other Non Current Assets						
Other Non Current Assets	Total Non Comment Acata		205 52	270.02	216.6	
	Total Non Current Asets		295.52	270.03	316.9	
Current Assets	· ·			200.00		
Inventories			32.31	63.16	-	
Financial Assets			1	-		
Investments	_	-	- 1	-		
Trade Receivables			I	-	10.0	
Cash and Cash Equivalents			1.75	22.89	41.3	
Bank balances other than above						
Loans			1			
Others			- 1			
Current Tax Assets (net)						
Other Current Assets			2.04	2 72	F 1	
Other Current Assets	Total Current Assets	.,	3.04 <b>37.10</b>	2.72 88.77	5.1 56.5	
	Total Current Assets		37.10	66.77	30.3	
	Total Assets		332.62	358.80	373.5	
	Total Assets		332.02	338.80		
EQUITY AND LIABILITIES	Total Assets		332.02	338.80		
EQUITY AND LIABILITIES Equity	Total Assets		332.02	336.60		
	Total Assets		300.10	300.1		
<b>Equity</b> Equity Share Capital	Total Assets		300.10	300.1	300	
<b>Equity</b> Equity Share Capital Other Equity	1041733613		300.10 31.83	300.1 48.76	300 66.6	
Equity Equity Share Capital Other Equity Total - Equity	1041733613		300.10	300.1	300 66.6	
<b>Equity</b> Equity Share Capital Other Equity	Total Assets		300.10 31.83	300.1 48.76	300 66.6	
Equity Equity Share Capital Other Equity Total - Equity	Total Assets		300.10 31.83	300.1 48.76	300 66.6	
Equity Equity Share Capital Other Equity Total - Equity Liabilities	1041733613		300.10 31.83	300.1 48.76	300 66.6	
Equity Equity Share Capital Other Equity Total - Equity  Liabilities Non Current Liabilities Financial Liabilities	-		300.10 31.83	300.1 48.76	300 66.6	
Equity Equity Share Capital Other Equity Total - Equity  Liabilities Non Current Liabilities Financial Liabilities Borrowings	-		300.10 31.83	300.1 48.76	300 66.6	
Equity Equity Share Capital Other Equity Total - Equity Liabilities Non Current Liabilities Financial Liabilities Borrowings Trade Payables	-		300.10 31.83	300.1 48.76	300 66.6	
Equity Equity Share Capital Other Equity Total - Equity Liabilities Non Current Liabilities Financial Liabilities Borrowings Trade Payables Other Financial Liabilities	-		300.10 31.83	300.1 48.76	300 66.6	
Equity Equity Share Capital Other Equity Total - Equity Liabilities Non Current Liabilities Financial Liabilities Borrowings Trade Payables Other Financial Liabilities Provisions			300.10 31.83 <b>331.93</b>	300.1 48.76	300 66.6	
Equity Equity Share Capital Other Equity Total - Equity  Liabilities Non Current Liabilities Financial Liabilities Borrowings Trade Payables Other Financial Liabilities Provisions Deferred Tax Liabilities (net)	-		300.10 31.83	300.1 48.76	300 66.6	
Equity Equity Share Capital Other Equity Total - Equity Liabilities Non Current Liabilities Financial Liabilities Borrowings Trade Payables Other Financial Liabilities Provisions			300.10 31.83 <b>331.93</b>	300.1 48.76 348.86	300 66.6 <b>366.7</b>	
Equity Equity Share Capital Other Equity Total - Equity  Liabilities Non Current Liabilities Financial Liabilities Borrowings Trade Payables Other Financial Liabilities Provisions Deferred Tax Liabilities (net)	Total Non Current Liabilities		300.10 31.83 <b>331.93</b>	300.1 48.76	300 66.6 <b>366.7</b>	
Equity Equity Share Capital Other Equity Total - Equity Liabilities Non Current Liabilities Financial Liabilities Borrowings Trade Payables Other Financial Liabilities Provisions Deferred Tax Liabilities (net) Other Non Current Liabilities			300.10 31.83 <b>331.93</b>	300.1 48.76 348.86	300 66.6 <b>366.7</b>	
Equity Equity Share Capital Other Equity Total - Equity Liabilities Non Current Liabilities Financial Liabilities Borrowings Trade Payables Other Financial Liabilities Provisions Deferred Tax Liabilities (net) Other Non Current Liabilities  Current Liabilities			300.10 31.83 <b>331.93</b>	300.1 48.76 348.86	300 66.6 <b>366.7</b>	
Equity Equity Share Capital Other Equity Total - Equity  Liabilities Non Current Liabilities Financial Liabilities Borrowings Trade Payables Other Financial Liabilities Provisions Deferred Tax Liabilities (net) Other Non Current Liabilities  Current Liabilities Financial Liabilities Financial Liabilities			300.10 31.83 <b>331.93</b>	300.1 48.76 348.86	300 66.4 <b>366.7</b>	
Equity Equity Share Capital Other Equity Total - Equity Liabilities Non Current Liabilities Financial Liabilities Borrowings Trade Payables Other Financial Liabilities Provisions Deferred Tax Liabilities (net) Other Non Current Liabilities  Current Liabilities Financial Liabilities Financial Liabilities Borrowings			300.10 31.83 <b>331.93</b>	300.1 48.76 348.86	300 66.4 <b>366.7</b>	
Equity Equity Share Capital Other Equity Total - Equity Liabilities Non Current Liabilities Financial Liabilities Borrowings Trade Payables Other Financial Liabilities Provisions Deferred Tax Liabilities (net) Other Non Current Liabilities  Current Liabilities Financial Liabilities Borrowings Trade Payables			300.10 31.83 <b>331.93</b>	300.1 48.76 348.86	300 66.1 <b>366.</b> 2	
Equity Equity Share Capital Other Equity Total - Equity Liabilities Non Current Liabilities Financial Liabilities Borrowings Trade Payables Other Financial Liabilities Provisions Deferred Tax Liabilities (net) Other Non Current Liabilities  Current Liabilities Financial Liabilities Borrowings Trade Payables Other Financial Liabilities			300.10 31.83 331.93 0.06	300.1 48.76 348.86	300 66.6 <b>366.7</b>	
Equity Equity Share Capital Other Equity Total - Equity Liabilities Non Current Liabilities Financial Liabilities Borrowings Trade Payables Other Financial Liabilities Provisions Deferred Tax Liabilities (net) Other Non Current Liabilities  Current Liabilities Financial Liabilities Financial Liabilities Other Financial Liabilities Other Financial Liabilities Other Financial Liabilities			300.10 31.83 <b>331.93</b>	300.1 48.76 348.86	300 66.6 <b>366.7</b>	
Equity Equity Share Capital Other Equity Total - Equity Liabilities Non Current Liabilities Financial Liabilities Borrowings Trade Payables Other Financial Liabilities Provisions Deferred Tax Liabilities (net) Other Non Current Liabilities  Current Liabilities Financial Liabilities Financial Liabilities Other Financial Liabilities Other Financial Liabilities Other Financial Liabilities Other Current Liabilities Other Current Liabilities Other Current Liabilities			300.10 31.83 331.93 0.06	300.1 48.76 348.86	300 66.6 <b>366.7</b>	
Equity Equity Share Capital Other Equity Total - Equity Liabilities Non Current Liabilities Financial Liabilities Borrowings Trade Payables Other Financial Liabilities Provisions Deferred Tax Liabilities (net) Other Non Current Liabilities  Current Liabilities Financial Liabilities Financial Liabilities Other Financial Liabilities Other Financial Liabilities Other Financial Liabilities	Total Non Current Liabilities		300.10 31.83 331.93 0.06	300.1 48.76 348.86	300. 66.6 <b>366.7</b>	
Equity Equity Share Capital Other Equity Total - Equity Liabilities Non Current Liabilities Financial Liabilities Borrowings Trade Payables Other Financial Liabilities Provisions Deferred Tax Liabilities (net) Other Non Current Liabilities  Current Liabilities Financial Liabilities Financial Liabilities Other Financial Liabilities Other Financial Liabilities Other Financial Liabilities Other Current Liabilities Other Current Liabilities Other Current Liabilities			300.10 31.83 331.93 0.06	300.1 48.76 348.86	300. 66.6 <b>366.7</b>	
Equity Equity Share Capital Other Equity Total - Equity Liabilities Non Current Liabilities Financial Liabilities Borrowings Trade Payables Other Financial Liabilities Provisions Deferred Tax Liabilities (net) Other Non Current Liabilities  Current Liabilities Financial Liabilities Financial Liabilities Other Financial Liabilities Other Financial Liabilities Other Financial Liabilities Other Current Liabilities Other Current Liabilities Other Current Liabilities	Total Non Current Liabilities		300.10 31.83 331.93 0.06	300.1 48.76 348.86	300 66.6 <b>366.7</b>	

Plac Hyderabad Date: 26-05-2018

For Shalimar Agencies Ltd Vishnu Kant Bhanqadia Whole Time Director





Tel.

: (91-40) 2332 6666, 2331 2554

2339 3967, 2332 1470

Fax E-mail : (91-40) 2339 2474 : pmurali.co@gmail.com


info@pmurali.com

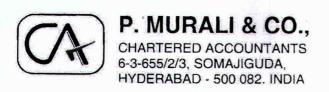
Website: www.pmurali.com

Auditor's Report on Quarterly Financial Results and Year to Date Financial Results of M/s. Shalimar Agencies Limited pursuant to the Regulation 33 of the SEBI (Listing Obligations and Disclosures Requirements) Regulations, 2015.

To The Board of Directors Shalimar Agencies Limited

- 1. We have audited the quarterly financial results of M/s. Shalimar Agencies Limited for the quarter ended March 31, 2018 and to the year to date financial results for the year ended March 31, 2018, attached herewith, being submitted by the Company pursuant to the requirement of Regulation 33 of the SEBI (Listing Obligation and Disclosure Requirements) Regulations, 2015, except for the disclosures regarding Public Shareholding' and 'Promoter and Promoter Group Shareholding' which have been traced from disclosures made by the management and have not been audited by us. The quarterly financial results are the derived figures between the audited figures in respect of the year ended March 31, 2018 and the published year-to-date figures up to December 31, 2017, being the date of the end of the third quarter of the current financial year, which were subject to limited review. The financial results for the quarter ended March 31, 2018 have been prepared on the basis of the annual IND AS financial Statements for the nine-month period ended December 31, 2017, the audited annual financial statements as at and for the year ended March 31, 2018, and the relevant requirement of Regulation 33 of the SEBI (Listing Obligation and Disclosure Requirements) Regulations, 2015 and are the responsibility of the Company's management and have been approved by the Board of Directors of the Company. Our responsibility is to express an opinion on these financial results based on our review of the financial results for the ninemonth period ended December 31, 2017 which was prepared in accordance with applicable Ind AS and other recognised accounting policies laid down in Accounting Standard (Ind AS) 25, Interim Financial Reporting, specified under section 133 of the act, read with rules 7 of the companies (Accounts) Rules 2014 and other accounting principles generally accepted in India and our audit of the annual financial statements as at and for the year ended March 31, 2018; and the relevant requirement of Regulation 33 of the SEBI (Listing Obligation and Disclosure Requirements) Regulations, 2015.
- 2. These financial results have been prepared on the basis of Ind AS financial statements and reviewed quarterly financial results up to the end of the third quarter, which are the responsibility of Companies Management. Our responsibility is to express an opinion on these financial results based on our Audit of such annual Ind AS Financial statements, which has been prepared in accordance with the recognised and measurements principles laid down in Indian Accounting Standards, prescribed under section 133 of the Companies Act, 2013 and the relevant requirement of Regulation 33 of the SEBI (Listing Obligation and Disclosure Requirements) Regulations, 2015.





Tel : (91-40) 23

: (91-40) 2332 6666, 2331 2554

2339 3967, 2332 1470

Fax : (9

: (91-40) 2339 2474

: pmurali.co@gmail.com

info@pmurali.com Website:www.pmurali.com

3. We conducted our audit in accordance with the auditing standards generally accepted in India. Those standards require that we plan and perform the audit to obtain reasonable assurance about whether the financial results are free of material misstatement. An audit includes examining, on a test basis, evidence supporting the amounts disclosed as financial results. An audit also includes assessing the accounting principles used and significant estimates made by management. We believe that our audit provides a reasonable basis for our opinion.

- 4. In our opinion and to the best of our information and according to the explanations given to us, these quarterly financial results as well as the year to date financial results:
  - (i) are presented in accordance with the requirements of Regulation 33 of the SEBI (Listing Obligations and Disclosures Requirements) Regulations, 2015 in this regard; and
  - (ii) give a true and fair view of the total comprehensive income (Comprising of net loss & other Comprehensive income) and other financial information for the quarter ended March 31, 2018 as well as the year to date results for the period from April 1, 2017 to March 31, 2018.

For P. Murali & Co, Chartered Accountants,

FRN No: 007257S

A.Krishna Rao

Partner M.No:020085

Place: Hyderabad Date: 26-05-2018

## SHALIMAR AGENCIES LIMITED

Regd Off:kamala Sadan, Plot No.4, Ground Floor, Durga Enclave, Road No.12, Banjarahills, Hyderabad-500034, Telangana

Web: www.shalimaragencieslimited.com | E-mail: shalimaragenciesltd@gmail.com

Date: 26/05/2018

To,

- BSE Limited
   P.J. Towers, Dalal Street,
   Mumbai 400 001
- Metropolitan Stock Exchange of India Limited Vibgyor Towers, 4th Floor, Plot No C 62, Opp. Trident Hotel, Bandra Kurla Complex, Bandra (E), Mumbai – 400098
- 3) Calcutta Stock Exchange Limited 7, Lyons Range, Kolkata 700 001

Dear Sir/ Madam,

Sub: Declaration in respect of Audit Report with an Un-modified opinion for the Financial Year ended March 31, 2018

With Reference to the Subject Cited, whereby we submitted Form A for the Audit Report on the Financial Results in accordance with Regulation 33 (3) (d) of the SEBI (Listing Obligation and Disclosure Requirements) Regulation, 2015, as applicable on that date.

In addition to the above and pursuant to SEBI Circular No. CIR/CFD/CMD/56/2016 dated May 27, 2016; we hereby give a declaration that the Statutory Auditors - M/s. P. Murali & Co., Chartered Accountants, have submitted their Audit Report for the year ended March 31, 2018 with an Un-modified opinion.

Request you take the same on records.

Thanking yo

For Shalimar

Vishnu Kant Bhan Whole-time Direct

(DIN: 02405217)

## Compliance under Regulation 33 of Securities and Exchange Board Of India (Listing Obligations and Disclosure Requirements) Requirements, 2015

### FORM A Annual Audit Report

11	Name of the company	Challes American Illustra
2	Annual financial statements for year	Shalimar Agencies Limited 31* March, 2018
1	ended ended	(Board Meeting held on Saturday, 26/05/2018)
3.	Type of Audit observation	Un – Qualified
4	Frequency of observation	Not Applicable
5.	To be signed by-	1.33,14 placed
· · · · · · · · · · · · · · · · · · ·	Whole -time Director	Vishnu kant Bhangaida, Whole time Director (DIN; 02405214)
	Chief Financial Officer (CFO)	Mr Sundeep Renapurkar(PAN: EKEPS6857M)
	Statutory Auditor of the Company	Mr. A. Krishna Rao, Partnehi P. Murali & Co., Chartered Accounts, Firm Reg. No. 007257S/Membership No. 020085
	Chairman of Audit Committee	Ms. Sarapu Sownjanya(DIN: 07471908)



### Can't reach this page

- Make sure the web address https://mylisting.msei.in is correct
- Search for this site on Bing
- Refresh the page

Fix connection problems

